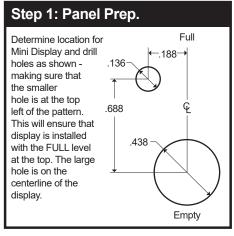
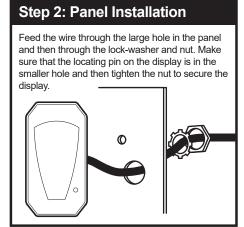
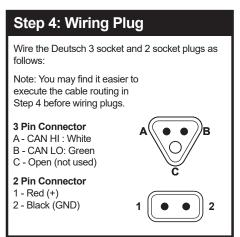


## Soft-Glo Mini Dash Display Installation

The IC Soft-Glo Mini Display will mimic the status of the main display during operation. It will not mimic the main display during calibration.







DT06-3S-006

J1939 Terminator

DT04-3P-007

